Math 120 A, B Winter 2012 Mid-Term Exam Number Two February 23, 2012

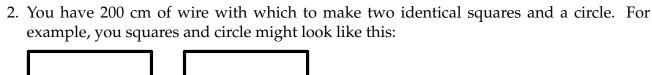
| Name: | Student ID no. : | | |
|------------|------------------|--|--|
| | | | |
| Signature: | Section: | | |


| 1 | 10 | |
|-------|----|--|
| 2 | 10 | |
| 3 | 10 | |
| 4 | 10 | |
| Total | 40 | |

- Complete all four questions.
- Show all work for full credit.
- You may use a scientific calculator during this examination. Graphing calculators are not allowed. Also, other electronic devices are not allowed, and should be turned off and put away for the duration of the exam.
- If you use a trial-and-error or guess-and-check method when an algebraic method is available, you will not receive full credit.
- You may use one hand-written 8.5 by 11 inch page of notes. Write your name on your notesheet and turn it in with your exam.
- You have 50 minutes to complete the exam.

.

On a certain island, there are two species of birds, A and B. The A population increases at the constant rate of 10% every 6 years. The B population doubles every 7 years.
In the year 1990, the B population was 250, and the A population was 4000.
When will the populations be equal? Give you answer in years after 1990.

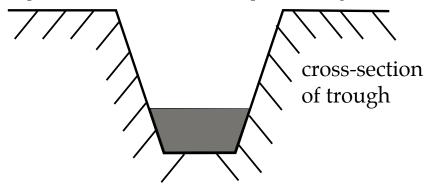




(a) What should the side length of the square be to *minimize* the combined area of the circle and the two squares?

(b) What should the side length of the square be to *maximize* the combined area of the circle and the two squares?

3. A trough has a trapezoidal cross-section. The trough is 10 feet deep. The bottom of the trapezoid is 4 feet wide, and the top of the trough is 9 feet wide.



Water starts flowing into the trough. The depth of the water in the trough increases at a constant rate of 0.3 feet per hour.

(a) Give a function w=f(t) relating the width w of the surface of the water to the time t since water started flowing.

- (b) Specify the domain of the function you gave in part (a).
- (c) Give a function $t=f^{-1}(w)$ relating the time to the width of the surface of the water.

4. Consider the figure below illustrating a region bounded by two circular arcs. The area of the striped region is 3920 square meters, z=40 meters, and s=126 meters. Find the value of r.

The figure is not to scale.

